Homework/Extension Step 4: Compare Lengths

National Curriculum Objectives:

Mathematics Year 3: (3M1a) <u>Compare lengths (m/cm/mm)</u>

Differentiation:

CLASSROOM Secrets

Questions 1, 4 and 7 (Varied Fluency)

Developing Identify the comparison statements that are correct. Statements compare lengths using m, cm and mm. All measurements given in multiples of 5.

Expected Identify the comparison statements that are correct. Statements compare lengths using m, cm and mm.

Greater Depth Identify the comparison statements that are correct. Statements compare lengths using m, cm and mm. Measurements include the use of quarter, halves and three quarters, with some unconventional partitioning.

Questions 2, 5 and 8 (Varied Fluency)

Developing Determine the mistakes that have been made with the comparison statement. Images shown with lengths using m, cm and mm. All measurements given in multiples of 5. Expected Determine the mistakes that have been made with the comparison statement. Images shown with lengths using m, cm and mm.

Greater Depth Determine the mistakes that have been made with the comparison statement. Images shown with lengths using m, cm and mm. Measurements include the use of quarters and some use of unconventional partitioning.

Questions 3, 6 and 9 (Reasoning and Problem Solving)

Developing Investigate three ways of completing the comparison statement using the digit cards provided. Includes the use of comparing all measurements given in multiples of 5. Expected Investigate three ways of completing the comparison statement using the digit cards provided.

Greater Depth Investigate four ways of completing the comparison statement using the digit cards provided. Measurements include the use of quarters.

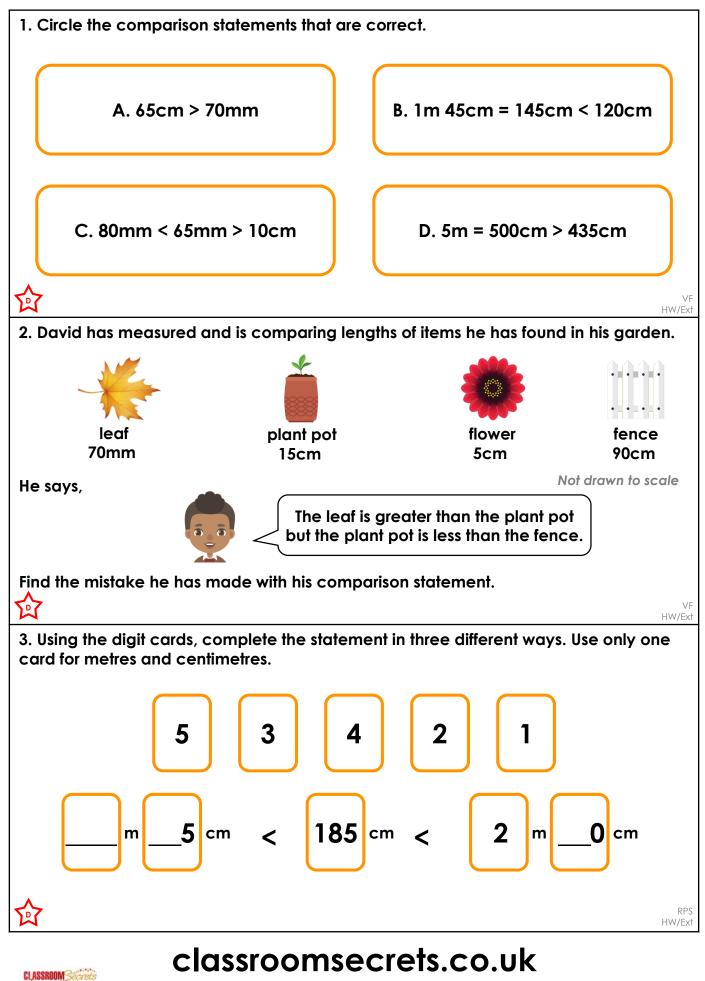
More Year 3 Length and Perimeter resources.

Did you like this resource? Don't forget to <u>review</u> it on our website.



© Classroom Secrets Limited 2020 Homework/Extension – Compare Lengths – Teaching Information

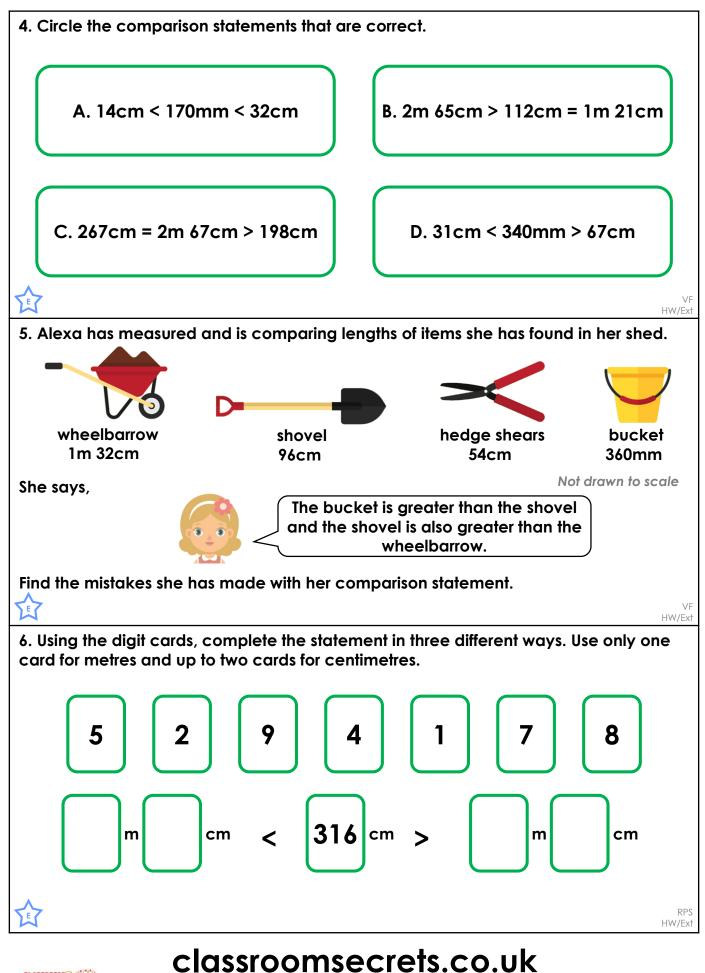
Compare Lengths



© Classroom Secrets Limited 2020

Homework/Extension – Compare Lengths – Year 3 Developing

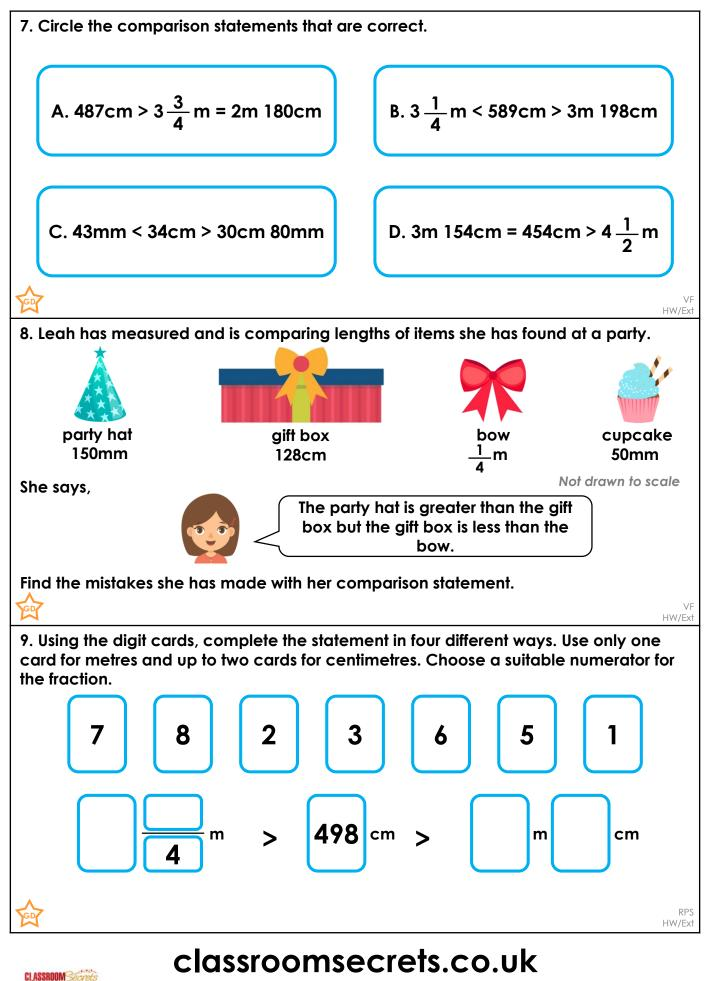
Compare Lengths



© Classroom Secrets © Classroom Secrets Limited 2020

Homework/Extension - Compare Lengths - Year 3 Expected

Compare Lengths



© Classroom Secrets Limited 2020 Homework/Extension – Compare Lengths – Year 3 Greater Depth

Homework/Extension Compare Lengths

Developing

1. A and D

2. The leaf is less than the plant pot. The comparison statement should be: leaf < plant pot < fence.

3. Various answers, for example: 1m 25cm < 185cm < 2m 40cm; 1m 35cm < 185cm < 2m 30cm; 1m 15cm < 185cm < 2m 20cm.

Expected

4. A and C

5. The bucket is less than the shovel and the shovel is less than the wheelbarrow. The comparison statement should be: bucket < shovel < wheelbarrow.

6. Various answers, for example: 2m 45cm < 316cm > 1m 79cm; 1m 89cm < 316cm > 2m 57cm; 2m 74cm < 316cm > 1m 9cm.

Greater Depth

7. B and D

CLASSROOMSecrets

© Classroom Secrets Limited 2020

8. The party hat is less than the gift box but the gift box is greater than the bow. The comparison statement should be: party hat < gift box > bow.

9. Various answers, for example: $7 \frac{3}{4} \text{ m} > 498 \text{ cm} > 3\text{ m} 82 \text{ cm}$; $6 \frac{2}{4} \text{ m} > 498 \text{ cm} > 1\text{ m}$ 78cm; $5 \frac{1}{4} \text{ m} > 498 \text{ cm} > 2\text{ m} 63 \text{ cm}$; $5 \frac{3}{4} \text{ m} > 498 \text{ cm} > 2\text{ m} 8 \text{ cm}$.



Homework/Extension – Compare Lengths ANSWERS